The Water Exchange for the Energy Ecosystem[™]



Honored by



Sourcewater, Inc.

1301 Fannin Street, #2440 Houston, TX 77002 www.sourcewater.com

Josh@sourcewater.com

Developed at




Massachusetts Institute of Technology



Sourcewater is a FREE Internet data hub for water sourcing, recycling and disposal.


We use I.T. and markets to reduce the primary cost and impact of upstream energy: Water



WHY NOW?

Average Oil Well Produces 10x Water v. Oil

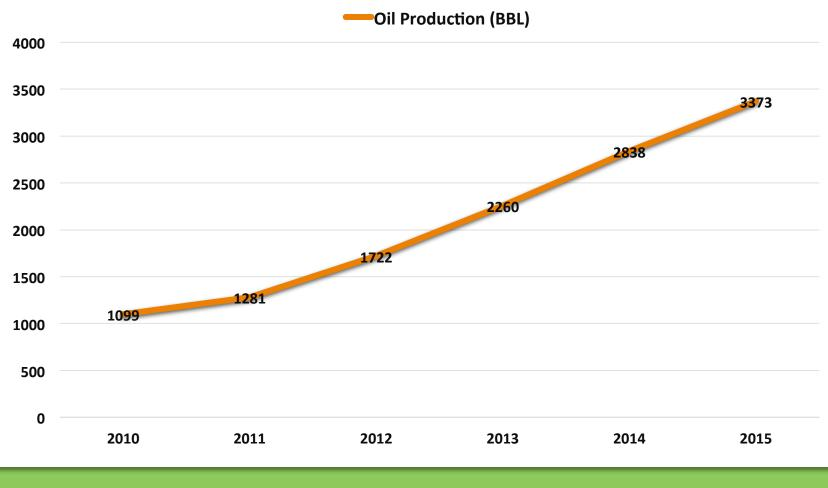
Fluid Production Ratio (i.e. Water Cut)



For 1.7M U.S. oil wells, \$1/BBL savings in water management = \$10/BBL rise in oil price!

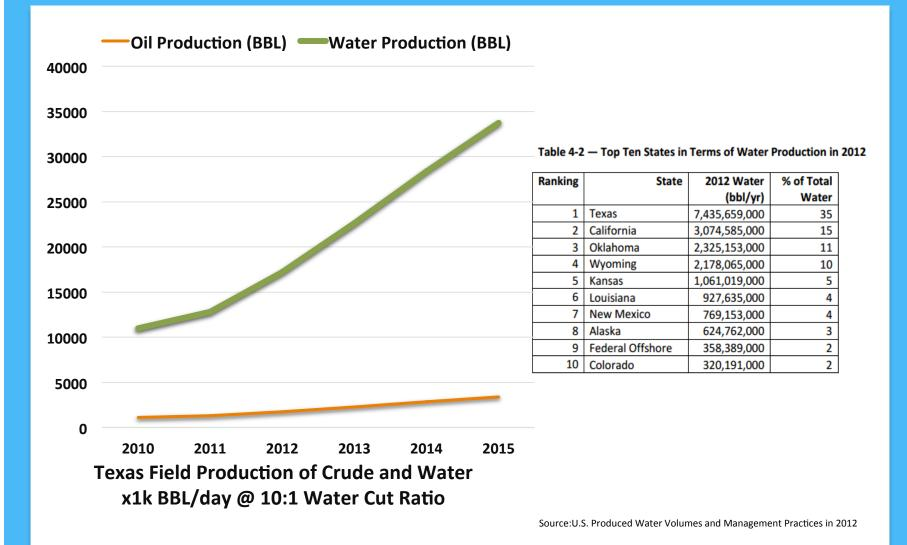
The Shale Boom: Oil Texas Crude up 3.5x in 5 Years, U.S. up 2x

Thousand Barrels Per Day



Source: U.S. Energy Information Administration, http://1.usa.gov/24uZ6Kg


The Real Shale Boom: Water



"Conventional" EOR Loop v. Frac Logistics

Before 2009, nearly all wells were conventional

In 2009-2014 Shale Boom, all new wells are unconventional



In vertical "conventional" wells, almost no water is used for drilling & completions and 95% of produced water is re-injected on-site for EOR.

→Low Cost Loop

Horizontal "unconventional" wells need up to 1M BBL of water per completion, and all flowback and produced water is sent by truck or pipe to disposal, treatment or reuse.

→ Water Sourcing + No EOR = Massive Cost

The <u>REAL</u> Real Shale Boom: Water Logistics Texas Water Logistics up 7,000% (70x)!

45000		-Oil Produc	tion (BBL) -	Water Produ	ction (BBL)						
40000											
35000		Water Logist	ics (BBL) 🛛 📥 d to/from well pa	ds.	>						
30000		80% indepen	dent of D&C act		//						
25000			3% 2014-2015 – gistics still went ι	ıp.							
25000		~\$23 Billion N	Market in U.S., 20)15							
20000											
15000											
10000)0 million tr						
5000		water, just in Texas! (U.S. market = 2x Texas market)									
0	2010	2011	2012	2013	2014	2015					
			© Sourcewater. Inc								

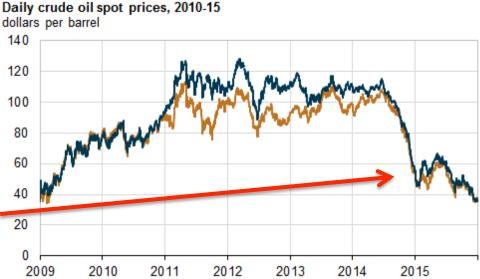
Water Logistics became Majority Cost of Upstream Energy, 2009-2014

Water Cost as % of Well Opex

55%

Water cost

OpEx/BOE doubled in Shale Boom because of Water Logistics... ...<u>But no one cared</u> until 2015, after energy price collapse settled in



45%

All other costs

How is Primary Cost of Upstream Energy Managed & Optimized?

"The Buddy System"

Welcome to the 1950s

- Trust > Value
- Phone Calls & Paper Tickets
- No Data, Just Rumors
- Hidden Prices & Availability
- Time-intensive
- Little Accountability
- ERROR, WASTE & FRAUD
- Works for 1 load, not 100



The Solution: <a>Sourcewater

Instantly find the <u>best data & deals</u> for water, recycling, logistics & disposal

• Save Time & Cost on Planning & Logistics

Sourcewater, Inc

Create your listing now by choosing from the options below.

I need water for drilling,

completions & EOR

List your water needs for well drilling and

3

I have disposal wells

Offer disposal capacity for sale

I have mobile

treatment/recycling

Offer on-site water treatment services

completions. Includes an option to get paid to reuse or recycle

Q Search Listings

I need wate

transfer ser

Request bids for wa

I have a treatn

location

Other wate

If you need any kind o

facility, municipality o

Offer wastewater treat

- Ensure Water Supply Chain
- Monetize Excess Capacity
- Get Paid to Recycle

Sourcewater

I have water for sale

List fresh, brackish and treated water for

I have water for disposal

List produced, flowback and other

wastewater for disposal. Includes an

option to send water for recycling

I need mobile

treatment/recycling

If you need on-site wastewater treatment

Reduce Environmental Impact

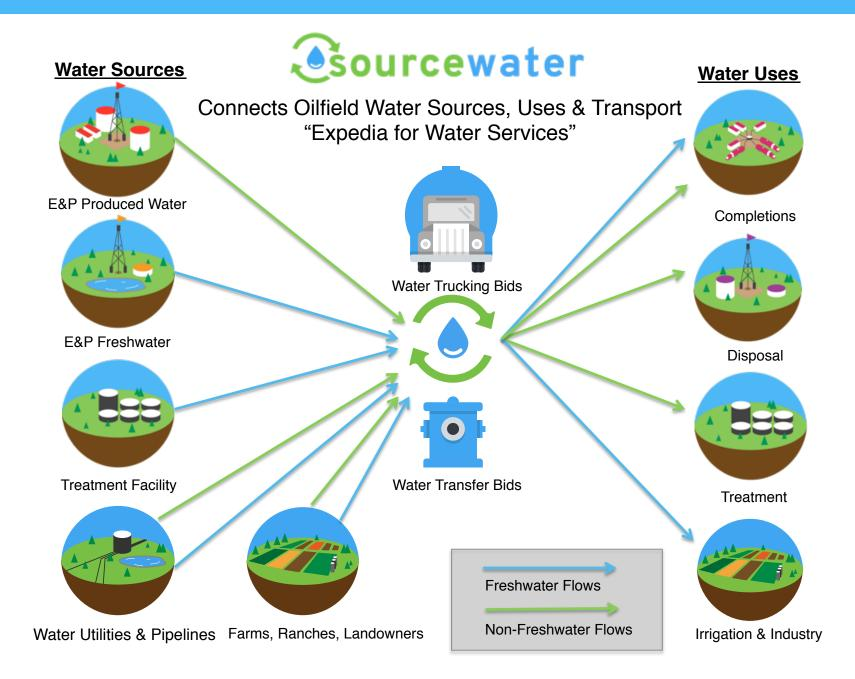
• It's FREE

eals for	Sourcewater Value Platom Vision Press							
oosal	WATER EXCHANGE FOR THE ENERGY ECOSYSTEM [™]							
Logistics	Sourcewater is the online marketplace for sourcing, recycling, transporting and disposing of water for energy, industry and agriculture.							
	Total Water Creine 2, 112, 252, 690 bbl Water Available Totaly 3,565,213 bbl Total Water Need 15,566,066,878 bbl Water & Water a Water source near your boolde Aug 9,2016 v End v Volume bbl Pres Sarach Mach 2018 Concensus Roc. Neuronal atto Nats Toricology of the Vera Auda C. Schware Readers Pending							
± ∂	+ Sourcewater A MANAGE - Q Search Listings /* Create Listings Admin -							
	SEARCH RESULTS							
	Ct 10 v Oct 11 v 500 bbl Q Save							
hauling ter hauling and bes here	FACILITY TYPES							
ent facility ent services (fixed nly)	Add Approved Vendors VOLUME • APPROVED VENDOR / I HAVE WATER FOR REUSE • O I not on the second sec							
	Min Volume 2. APPROVED VENDOR / I HAVE WATER FOR REUSE PRICE Set paid \$1.25 / bbl PRICE Details							
r needs í water for a farm, any other use, list bere	PRICE 3. APPROVED VENDOR / I HAVE WATER FOR REUSE Consider counter offer 4. Produced Water @ 700 bbl 5. Tucking \$3.12 / bbl, 21.9 mi							

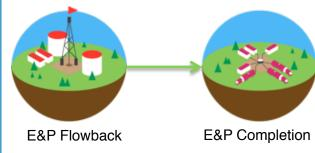
Sourcewater, Inc

0 0 1

 $\langle \cdot \rangle$



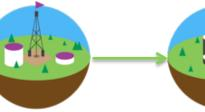
Real World Sourcewater Value Examples

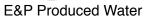


Case Study: Completions finds Water to Recycle from Production

E&P 1 needs 100k bbl for completion, \$3/bbl for freshwater + hauling E&P 2 has 100k bbl flowback for disposal, \$3/bbl for disposal + hauling #1 searches water sources on Sourcewater, finds timely non-freshwater #2 searches for best disposal deals, finds timely reuse option nearby #2 pays #1 \$1.50/bbl to deliver, saves \$150k #1 saves \$150k per completion by recycling

E&P has 100k bbl for disposal, usually \$.50 disposal + \$2.00 hauling Disposal has 100k bbl excess capacity that will go to waste, zero wait E&P finds 50%-off sale on Sourcewater plus zero wait time, saves \$100k Disposal get \$25k in sales instead of zero sales of perishable inventory





E&P Produced Water



Disposal Well

Case Study: Operator finds Hauling "Fare Sale" Hauler finds Short-Standby Low-Cost Disposal

Case Study: Operator finds Disposal "Fare Sale"

E&P has 50+ approved hauling vendors, but Pumper always calls one buddy Pumper uses App to discover instant best price now among 50+ MSAs E&P hires hauler with driver nearby, driver uses app to find disposal sale E&P saves 50%, hauler still makes money, disposal sells inventory

"Shell is an active partner in operator-to-operator trading on Sourcewater.com. I have found sources of water to recycle on Sourcewater that I didn't know were available, and those sources delivered my completions water for free, saving real money. Some operators on Sourcewater offered to pay us to recycle their water and cut their cost of disposal. That's a win-win for the industry."

-Matthew Alaniz, Water Team Lead Shell Appalachia, guoted in E&P Magazine, Nov. 2016

The Market is Good for the Environment

Replaces freshwater consumption with recycling

Makes nonfreshwater valuable & findable. Freshwater => **Premium Product** Non-freshwater => **Discount Product**

Reduces seismic risk & water loss from disposal by enabling alternatives: treatment & reuse

Reduces community & environmental impact on infrastructure, traffic & air quality with fewer trucking miles

Market Pricing Incentivizes: 1) Conservation 2) Investment

3) Innovation

How it Works

Sourcewater Three Product Lines

Water Marketplace

- Instantly find best deals for water sources, treatment, recycling & disposal. Like AirBnB for water.
- Research all water sources and uses in region with user-generated and public data listings. FREE!
- Launched April 2015 in Marcellus Shale Region. Now everywhere.
- "Google" business model: Free search platform with sponsored ads for water-related services
- Global potential as marketplace for agricultural, municipal, industrial and energy water searching, recycling, and trading
- Won contract from Govt. of Alberta to deploy there
- Marketplace becomes Water ERP & Asset Management Platform

Service RFQ

- Supply Chain & Procurement Platform: Once you find best water source or use on Marketplace, get the best deal to move the water by truck or pipe.
- Obtain best competitive price and availability on oilfield services, esp. water hauling & transfer, through online service bidding
- Example: usually with 20 MSA haulers, only first-call (foreman's best friend) hauler gets any business regardless of price. Haulers #2-20 would LOVE to offer a sale price. Our system allows all MSA haulers to compete to discount excess capacity and closest drivers.
- In falling market obtain fare sales on excess capacity and superior logistical savings; in rising market obtain essential service capacity to maintain operations
- Add more services to RFQ

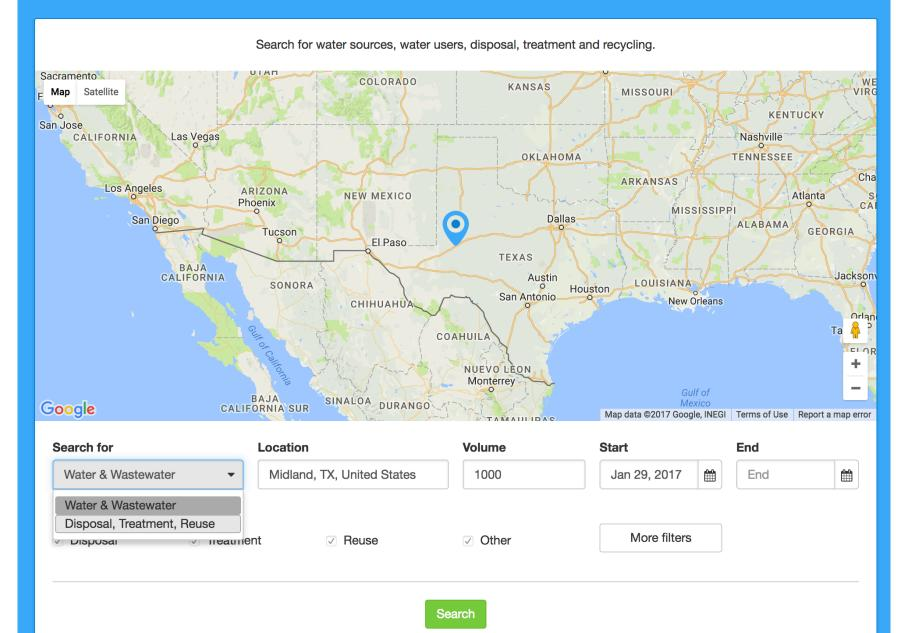
E-Ticketing

- Biggest oilfield water problem in Permian Basin is that 20%-40% of water hauling & disposal expenditure is lost to waste, fraud and error: short hauls, ghost loads, illegal dumping...
- Hauling >50% of operating cost
- 1950s paper ticketing systems cannot track, verify or optimize performance of haulers
- Sourcewater E-Ticketing & Logistics System in development uses smartphones, GPS & sensors to eliminate paper field tickets.
- May reduce total water hauling & disposal cost by over 40%.
- Links to Service RFQ to find best truck deals every time, like Uber.
- Links to Marketplace to help truckers and operators find the optimal real-time disposal deals
- SaaS models scales on tickets
- Top 5 operators negotiating pilots

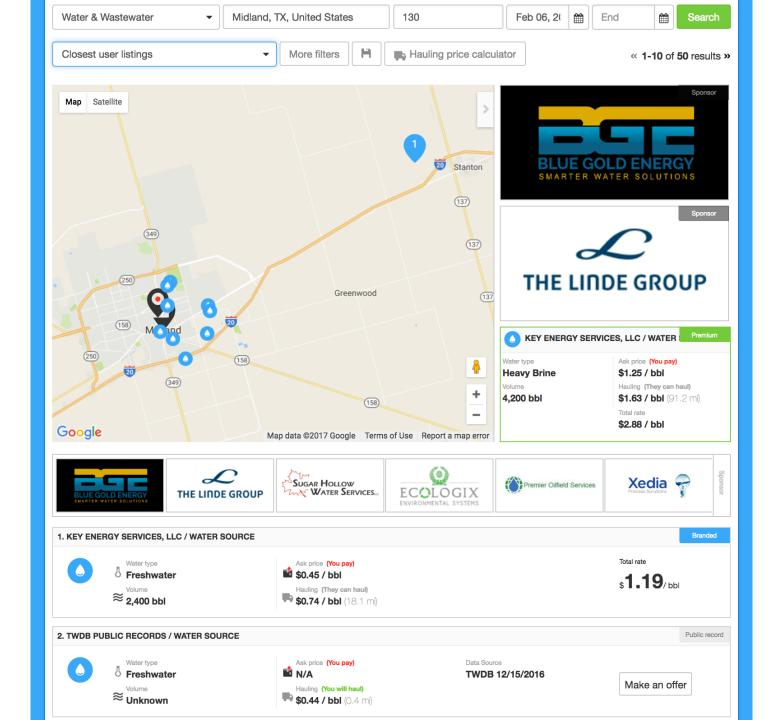


admin

Home / Search Listings



Search for	Location	Volume	Start		End	
Disposal, Treatment, Reuse 🔻 Midland, TX, United		1000	Jan 29, 2017		End	Ê
FACILITY TYPES						
Disposal	nt 🔽 Reuse	✓ Other	Less filters			
VENDORS						
Only approved vendors						
WATER TYPES						
Heavy Brine Treated Water		Clean Brine	Freshwater			
Flowback	Produced water	Brackish water	Impaired water		water	
Slickwater						
☑ Gel						
WATER QUALITY REPORT						
Only listings with attached water	quality report					
WATER QUALITY		MIN	МАХ			
✓ TDS (Total Dissolved Solids)		10000	100000			
🗆 Ba (Barium)						
TSS (Total suspended solids)						
	Show m	nore properties				





Q Search Listings

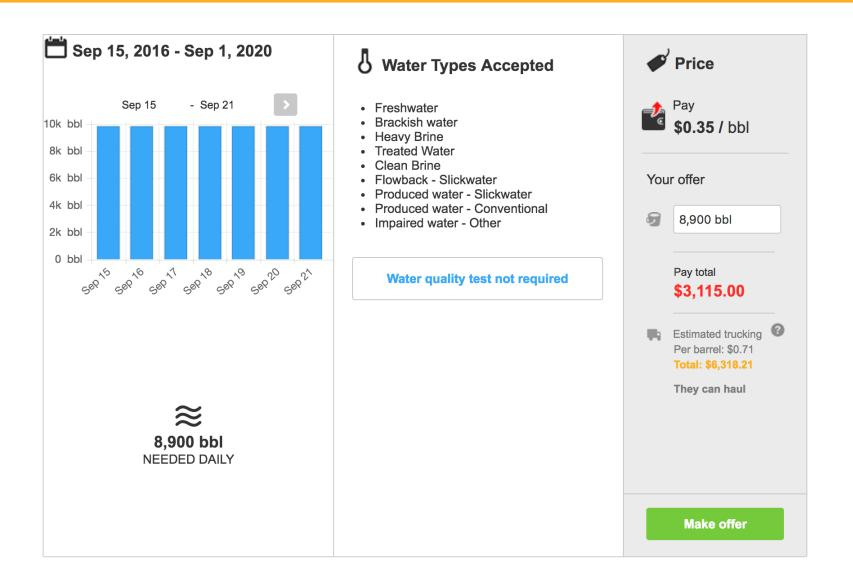
tings 🛛 🔎 Create Listings

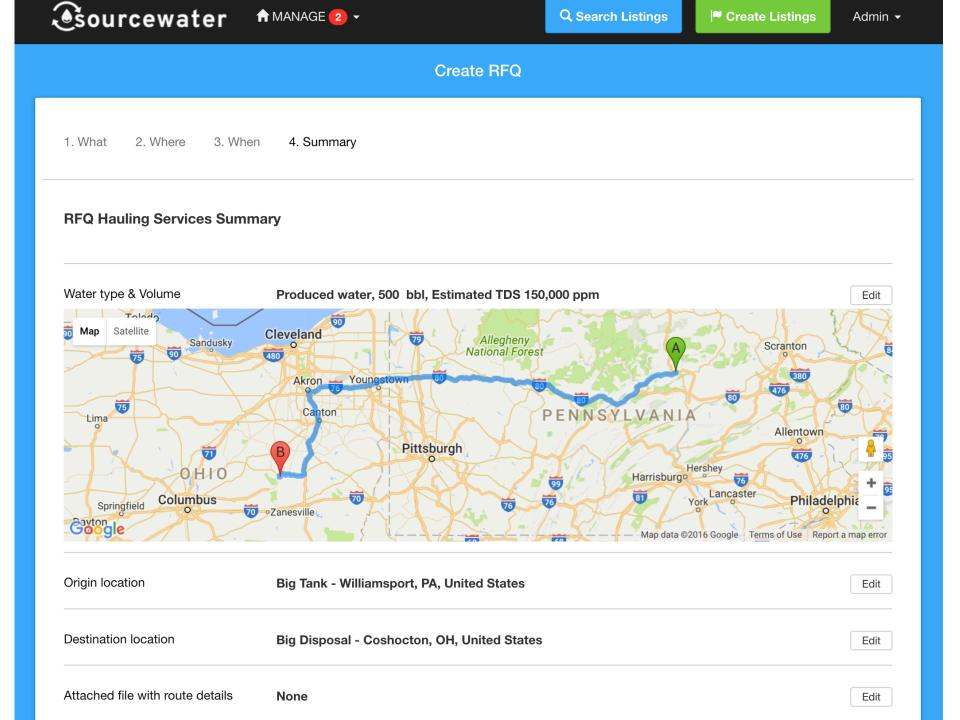
Ξ

BACK

LISTING DETAIL

You don't have overlapping approved trucking companies with this water provider. Add now!





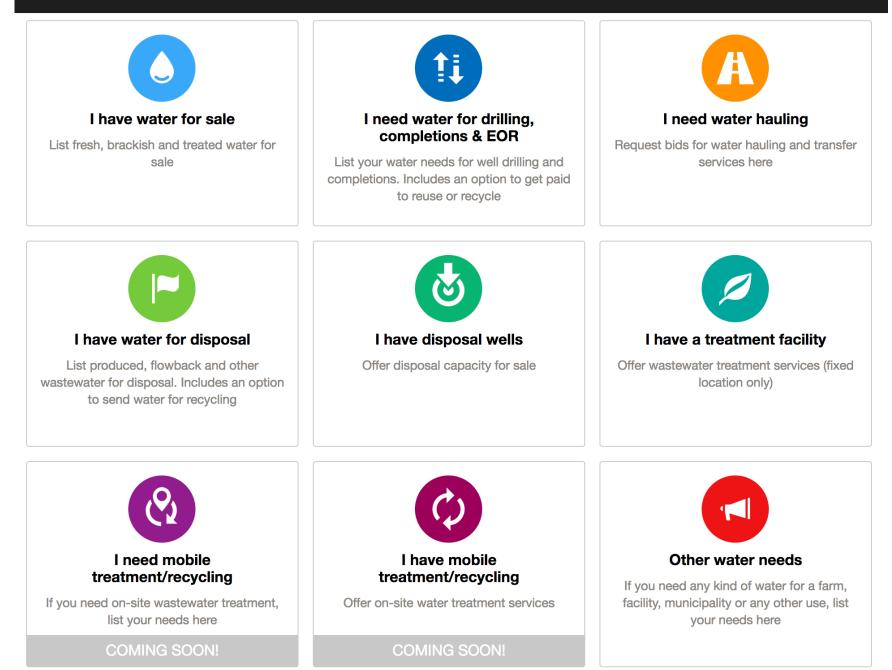
Sourcewater

Q Search Listings

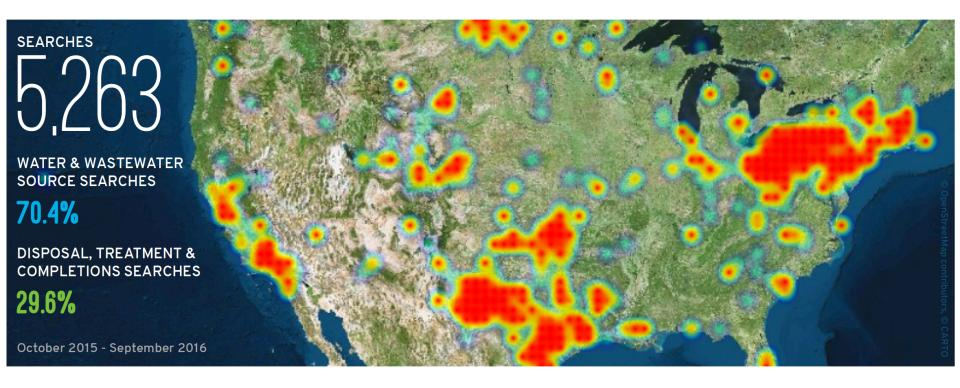
Create Listings

admin

 \equiv



Sourcewater Searches 2016



Over 120,000 water sources and Over 1,200 SWDs online just in Texas

The Water Exchange for the Energy Ecosystem[™]



Honored by



Sourcewater, Inc.

1301 Fannin Street, #2440 Houston, TX 77002 www.sourcewater.com

Josh@sourcewater.com

Developed at



Massachusetts Institute of Technology